Bachelor of Spatial Science (BSPS) - BSpSc

QTAC code (Australian and New Zealand applicants): Toowoomba campus: 907222; External: 907225

CRICOS code (International applicants): 053511E

This program is offered only to continuing students. No new admissions will be accepted. Students who are interested in this study area should consider the Bachelor of Spatial Science (Honours) which will be offered from S1 2014.

| | On-campus | External | | | | |
|--------------------|---|---|--|--|--|--|
| Start: | No new admissions | No new admissions | | | | |
| Campus: | Toowoomba | - | | | | |
| Fees: | Commonwealth supported place Domestic full fee paying place International full fee paying place | Commonwealth supported place Domestic full fee paying place International full fee paying place | | | | |
| Standard duration: | 4 years full-time, 8 years part-time or external | | | | | |
| | From: Associate Degree of Spatial Science; Bachelor of Spatial Science T | | | | | |

The program is designed to identify, and award honours to, students who have the capacity to undertake study at an advanced level and to make an original contribution to the fundamental science and practice of spatial science. The award of honours will be determined by academic performance and is normally based on a student's grade point av

If students do not meet the English language requirements they may apply to study a University-approved English language program. On successful completion of the English language program, students may be admitted to an award program.

Program fees

A pro-rata adjustment of the maximum time period will apply for those students who transfer from one mode of study to another. A pro-rata reduction in the maximum time period will apply to students who are admitted to a program with advanced standing.

Practical experience

Practical experience is desirable and encouraged but is not required for the completion of the Bachelor of Spatial Science program. Students are encouraged to obtain practical experience during vacation periods.

IT requirements

Access to an up-to-date computer is necessary. On-campus students can access appropriately equipped laboratories, but should consider acquisition of their own computer. External students should be able to access a computer with the following minimum standards as advised by the University. All students should have access to email and the Internet via a computer running the latest versions of Internet web browsers such as Internet Explorer or Firefox. The University has a wireless network for on-campus students' computers. In order to take advantage of this facility and further enhance their on-campus learning environment, students should consider purchasing a notebook/laptop computer with wireless connectivity. A notebook/laptop may be required for some courses.

Residential schools

The attendance requirement of residential schools within this degree is indicated by the following letters: R = Recommended; HR = Highly Recommended; M = Mandatory. To find out more about residential schools, visit the Residential School Schedule to view specific dates for your degree, or visit the Policy and Procedure Library.

External students are required to attend a number of residential schools during their program. These are associated with Practice courses and are normally conducted at the end of Semester 3 (February), or during the mid-semester recess in Semester 2 (September/October).

Students enrolled in the external offer of a Practice Course **must attend** the residential school for that course. In some cases students enrolled in the on-campus mode may also be required to attend the residential school. Students should only enrol in a Practice Course when they are able to attend the residential school for that course. Practice courses **may not** be taken earlier than shown except with the permission of the Faculty of Health, Engineering and Sciences. In some cases students may enrol in two Practice courses in one term so they can complete the two residential schools in a two-week period. The actual dates for each residential school are shown in the Residential School schedule in this Handbook.

Safety boots are compulsory in engineering laboratories for several of the Practice courses and are strongly recommended for all other Practice courses.

Practice courses

The majority of the practical and professional experience requirements for the program are contained within the major recommended enrolment pattern in the following table. These are zero unit courses, which are a **compulsory part** of the program, however they do not attract a student contribution charge for Australian Residents or a tuition fee for international students.

Elective courses


Elective courses are included in the list of Academic courses. Students should select these courses from the Electives list. Students may undertake only one appropriate level five or level eight course from this program or another program in the area of Engineering and Built Environment as an Elective with the approval of the Faculty of Health, Engineering and Sciences.

Articulation

Graduates of an Associate Degree in Spatial Science majoring in Surveying or GIS, would normally be eligible for up to 16 units of credit towards the Bachelor of Spatial Science Technology within the same field. Similarly, Bachelor of Spatial Science Technology graduates would normally be eligible for up to 24 units of credit


towards the Bachelor of Spatial Science degree within the same field. Graduates of an Associate Degree in Spatial Science majoring in Urban and Regional Planning would normally be eligible for up to 16 courses of credit towards the Bachelor of Spatial Science within the same field.

Students who have completed an associate degree or certificate program in surveying more than five years ago are eligible to claim advanced standing. The number of units of advanced standing granted will depend upon the nature and currency of the studies undertaken, and on the major stud59.0rtak




| | | _ |
|--|--|---|
| | | |
| | | |
| | | |
| | | |
| | | |
| | | |
| | | |
| | | _ |
| | | |
| | | |





ave completed MAT1500 and Not MAT1502. ective course in place of MAT1502 ilable in the course specification. er program in the area of Engineering and ent pattern rnal or online), regardless of the Academic and Practice courses n-campus and external students pattern should consult the course ٧



| J^ | Jo parav | √7 J ^glo | Pqrav (| lab.3 | 402 | | |
|----|----------|------------------|---------|-------|-----|----------------------|----------------------------|
| | | | | | | Obpfabkqf^i p`elb | Bkoli j bkq obnrfob j bkqp |
| | | | | | | | |
| | | | | | | | |
| | | | | | | | |
| | | | | | | | |
| | | | | | | | |
| | | | | | | | |
| | | | | | | | |
| | | | | | | | |
| | | | | | | | |
| | | | | | | | |
| | | | | | | | |
| | | | | | | | |
| | | | | | | | |
| | | | | | | | |
| | | | | | | | |
| | | | | | | | |
| | | | | | | | |